### MaineCare Rate Reform Overview

Presented to the Health and Human Services Committee

MaineCare Director Michelle Probert March 23, 2023



### Agenda

- MaineCare Rate Reform Background
  - Objectives
  - Rate System Evaluation
  - o P.L. 2021, c. 639
- Accomplishments to date
  - Delivery System Reform and transition to Alternative Payment Models (APMs)
  - Scope of efforts
  - Status of current annual Rate Determination schedule
- Case studies on the need for reform: Complexity, burden, inequity, outdatedness, and misaligned incentives
  - Hospital Services
  - Long Term Care: cost, quality, and how they connect

### Rate Reform Background

### MaineCare Rate Reform Objectives

- Ensure adequate, data-driven reimbursement
- Reward quality, cost effective care
- Promote accountability for cost and performance
- Reduce administrative burden

### State of 2019 Rate "System"

#### **Outdated:**

- Rates in over 40% of MaineCare policies had no schedule for review.
- Rates in almost 40% of MaineCare policies had not been updated since prior to 2015.

#### **Inconsistent:**

 Rates benchmarking Medicare utilized a range of percentages and benchmarks from various different years. New services within a policy would benchmark a more recent year, resulting in skewed incentives for which services a provider would deliver.

#### Often no basis:

• Rates in almost 30% of polices were "legacy rates" for which no methodology is available.

### **Complex:**

• Management of myriad, inconsistent methodologies and different timelines for adjustment is administratively burdensome and confusing for providers and the Department.

### Comprehensive Rate System Evaluation

#### November 2020

#### Benchmarking Report

 Compares MaineCare reimbursement rates with rates for similar services from Medicaid comparison states, Medicare, and commercial payers.

### January 2021

### **Interim Report**

- Recommendations to simplify and streamline rate setting system.
- Recommended prioritization of services for rate review.
- Estimates of associated investments.

#### **March 2021**

### Implementation Plan

- Incorporates
  DHHS' recent, inprogress & planned
  rate adjustments
  into prioritization.
- Presents recommendations, rationale, and estimated effective date by policy section and service category.

### PL21, Ch. 639/22 MRSA §3173-J Governs MaineCare Rate System

### 1. Sets schedule for regular rate review and adjustment

- Annual updates to rates benchmarked off Medicare or other payers
- For non-benchmarked rates:
  - Department annually develops <u>schedule of rate determination</u> for coming year
  - Rates not being re-determined per schedule receive annual cost of living adjustments
- 2. Ensures review of relevant state and national data to inform rate amounts and payment models, with emphasis on models that promote high value services by connecting reimbursement to performance

### 3. Formalizes clear and transparent process for rate determination

- Public notice, public presentation and comment on proposed rates, and a public response to comments
- Establishment of rate system subcommittee to MaineCare Advisory Committee

### 4. Establishes Technical Advisory Panel

### General Steps of a Rate Determination Process

Draft Rates Rule Rate Model Presentation Stakeholder Data Rate **Proposal** Kickoff Collection Development & Public Finalization and Comment Adoption

www.mainecare.gov/rate-reform

### Rate Reform Accomplishments

### MaineCare Broader "Delivery System Reform"



Figure 1. CMS Innovation Center Vision and 5 **Strategic Objectives** for Advancing System Transformation.

## Department Alternative Payment Model (APM) Goal

By the end of 2022, have at least 40% of MaineCare payments tied to value by (Category 2C or higher)

Population-Based Accountability



### Category 1

Fee for Service -No Link to Quality & Value



### Category 2

Fee for Service – Link to Quality & Value



### Category 3

APMs Built on Fee-for-Service Architecture



### Category 4

Population-Based Payment



https://hcp-lan.org/

### Recent Efforts to Incent High Value Care



Surpassed APM goal, reaching ~50% of payments tied to value-based purchasing initiatives in 2022

### 2022 Highlights:

- ✓ Implemented Primary Care Plus (PCPlus):
  - Staged approach to move primary care towards more flexible population-based payments tied to risk and performance.
  - Part of a multi-payer effort to support primary care.
  - Includes over 220 practices and 225,000 MaineCare members
- ✓ Added performance metrics into the **Opioid Health Home** model
- ✓ Adapted the **Accountable Communities** program to include broader total cost of care accountability. Aligned with PCPlus.
- ✓ Implemented the Value-based Sub-Pool payment for hospitals.

## Accountable Communities: Glidepath to Downside Risk



#### **CATEGORY 3**

APMS BUILT ON FEE-FOR-SERVICE ARCHITECTURE

#### Δ

#### APMs with Shared Savings

(e.g., shared savings with upside risk only)

#### R

APMs with Shared Savings and Downside Risk

(e.g., episode-based payments for procedures and comprehensive ayments with upside

### Since February 2020, DHHS has been clear on the goals for advancing the AC initiative:

- ✓ Include more services under AC accountability (Summer 2021 onward)
- Require ACs to participate in a shared risk model (Forthcoming Summer 2023)
- ✓ Ensure ACs address health related social needs (Summer 2021 onward)
- ✓ Grow the AC program (*Growth every year*)
- ✓ Improve the utility of MaineCare data provided to ACs to assist data-driven strategy and decision-making (*Ongoing*)
- ✓ Foster broader and deeper collaborations (*Ongoing*)

## Quantifying Scope of Rate Reform Accomplishments

- Since 1/1/22, Rate Reform efforts have impacted 29 sections of policy, representing 55% of MaineCare's claims-based spending.
- Current studies that are underway impact 8 sections of policy, representing 39% of claims-based spending.

## Rate Reform: Other Accomplishments in Advance of

P.L. 2021, c. 639			
Policy Section & Service	Calendar Year of Reform and Services	Rate/ Methodology Changes	
Home and Community Based Services (HCBS) for Members with IDD or	Jul 2020: Home & Work Supports (18, 20)	• 73.7% median rate increase	
Autism: 18, 20, 21, 29	Jan 2020: Home, Community, & Work Supports (18, 20, 21, 29)	• 29.4% median rate increase	
10, 20, 21, 27	Jul 2021: Home, Family, & Community Supports (21, 29)	• 5.8% median rate increase	
	2022: All services, per Part AAAA	<ul> <li>4.9% COLA for all. For svcs requiring addt'l increase per Part AAAA, addt'l median increase of:</li> <li>18: 5.2%</li> </ul>	
		• 20: 5.4% • 21: 6.9%	
		• 29: 41.6%	
Personal Care Services: 12- Consumer Directed	2020: Personal Care Services (12, 19, 96)	• 28.4% median rate increase	
Attendant Services  19- HCBS for older adults & those w/ physical disabilities	2022: All services (12, 19, 96), per Part AAAA	<ul> <li>4.9% COLA for all. For svcs requiring addt'l increase per Part AAAA, addt'l median increase of:</li> <li>12: 21.3%</li> </ul>	
96- Private Duty Nursing		• 19: 1.8% • 96: 8.8%	
Private Non Medical	2021	Median rate increases:	
Institutions (PNMI): 97B- Substance Use Disorder		• 97B: 35.8% • 97D: 33.2%	

Residential Tx

97D- Children's Residential

15

## Rate Reform: Other Accomplishments in Advance of P.L. 2021, c. 639, cont.

Policy Section & Service	Calendar Year of Reform and Services	Rate/ Methodology Changes
5- Ambulance Services	2022: Medicare codes/ services	Adoption of Medicare "super rural" rate at 100%
25- Dental Services	2022: Comprehensive adult and children's dental	• 57% median rate increase
Medicare-Benchmarked Medical Services: 14- Advanced Practice Registered Nursing 15- Chiropractic Services 30- Family Planning 68- Occupational Therapy 75- Vision 85- Physical Therapy 90- Physician 95- Podiatry 101- Medical Imaging 109- Speech and Hearing	2022: Medicare-covered services Ongoing: Annual updates	Most services went from 70% of 2009     Medicare to 72.4% of current year     Medicare
Behavioral Health Services: 89- MaineMOM**	2023	New rate

<sup>16</sup> 

## Rate Reform: Other Accomplishments in Advance of P.L. 2021, c. 639, cont.

Policy Section	Calendar Year and Adjustment	Rate/ Methodology Changes
67- Nursing Facility Services	Jul 2022: Part AAAA 125% min wage adjustment	20.8% average rate increase July over July with standardized case mix
97C- Private Non-Medical Institution, Medical & Remedial	Jul 2022: Part AAAA RCF 125% min wage adjustment	2.5% average annual rate increase July over July with standardized
		case mix
13- Targeted Case Management Services	2022: Cost of Living Adjustment	4.9% COLA
17- Community Support Services	under c. 639	
23- Developmental and Behavioral Clinic		
Services		
28- Rehab & Community Support Svcs for		
Children w/ Cognitive Impairments &		
Functional Limitations		
30- Family Planning Agency Services		
40- Home Health Services		
65- Behavioral Health Services O1. Health Home Services, Community Core		
91- Health Home Services - Community Care Teams		
92- Behavioral Health Home Services		
93- Opioid Health Home Services		
97D- Therapeutic Foster Care		
102- Rehabilitative Services		

## Rate Reform: Accomplishments in Advance of P.L. 2021, c. 639, cont.

Policy Section	Calendar Year and Adjustment	Rate/ Methodology Changes
67- Nursing Facility Services	Jan 2023: Part AAAA 125% min wage adjustment	0.9% average rate increase over July 2022 rates, with standardized case mix
97C- Private Non-Medical Institution, Medical & Remedial	Jan 2023: Part AAAA RCF 125% min wage adjustment	2.5% average rate increase over July 2022 rates, with standardized case mix
12 - Consumer Directed Attendant Services 18- Home and Community Based Services (HCBS) for Adults with Brain Injury 19- HCBS for Older adults & those with physical disabilities 20- Home and Community Based Services (HCBS) for Adults with Other Related Conditions 21- Home and Community Based Services (HCBS) for Members with IDD or Autism 29- Supportive Services for Members with IDD or Autism 96- Private Duty Nursing	Part AAAA	8.2%

### Progress on CY23 Rate Determination Schedule

# CY23 Rate Determination Schedule Status: Complete

Policy Section	Status	Effective Date	Rate/ Methodology Changes
13- Targeted Case Management	Rates Implemented	1/1/23	6.6% rate increase
Behavioral Health Services: 17- Community Support Services 28- Rehab & Community Support Svcs for Children w/ Cognitive Impairments & Functional Limitations* 65- Behavioral Health Services 92- Behavioral Health Home Services	Rates Implemented	1/1/23	Median rate increases:  • 17: 59.2%  • 28: 72.3%  • 65: 22.0%  • 92: 43.0%  Changes to flexible, performance-based case rates for ACT and HCT, per stakeholder feedback
26- Day Health Services	Rates Implemented	1/1/23	53.3%
60- Durable Medical Equipment	Rates Implemented	1/1/23	100% Medicare rates and methodology (urban/ rural)

## CY23 Rate Determination Schedule Status: In Progress

Policy Section	Status
2- Adult Family Care Homes	Rate Finalization
45- Acute inpatient distinct psychiatric units and Substance Use Disorder units (for medically supervised withdrawal)	Rate Finalization
31- Federally Qualified Health Centers (FQHCs) Rebasing	Presentation of Recommendation
TBD - National Diabetes Prevention Program (NDPP)	Finalization of Recommendation
23- Developmental and Behavioral Clinic Services Foster Care Comprehensive Health Assessment	Finalization of Recommendation
67, 97C- Nursing Homes & Residential Care Facility Reform	Public kick-off; stakeholder groups engaged
30- Family Planning Agencies	Public kick-off; stakeholder groups engaged
45, 46- Psychiatric Hospital Services	Provider Data Collection
45- Hospital Services	Internal Analysis 21

## CY23 Rate Determination Schedule Status: In Progress, cont.

Policy Section	Status
107- Psychiatric Residential Treatment Facility	Service Model Design
TBD- Certified Community Behavioral Health Clinics (CCBHC)	Service Model & Payment Design
93- Opioid Health Home, including new model for other SUDs	Service Model Design
TBD- Palliative Care	Service Model Design
TBD- Community Paramedicine	Service Model Design

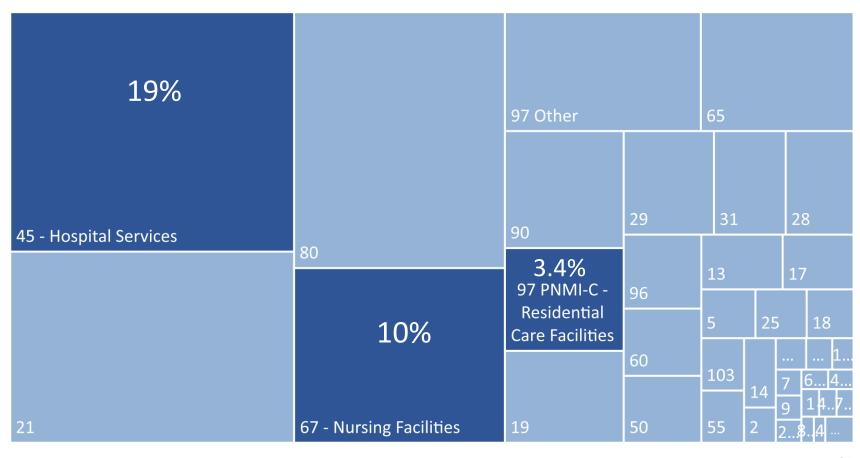
## CY23 Rate Determination Schedule Status: Upcoming

Policy Section	Status
Ch. VI Sec 3- Primary Care Plus (PCPlus) Phase Two	Procurement
TBD/97D- Therapeutic Foster Care	Internal Planning
Secs 19, 20, 21, 40, 96, 102 Home and Community-Based Services: Nursing & Clinical Services only	Internal Planning
25- Dental (for rebasing of benchmarks)	Internal Planning
97 Private Non-Medical Institution (PNMI) E & F	Internal Planning

## Case Studies: The Need for Reform Long Term Care & Hospital Services

## Scope: Long Term Care & hospitals alone comprise a third of total claims-based spending

Proportion of MaineCare's Claims-based Spending\* by Section of Policy



<sup>\*</sup>Does not include supplemental payments, cost settlement, or other non claims-based payments.

### Example of Complexity & Burden: Hospital Reimbursement Methodology

#### Acute Care "Rural":

Diagnosis Related Group (DRG) discharge rates. includes:

- Facility costs
- Capital cost settled at 100%
- Graduate medical education (GME) cost settled at 100%

Physician costs: paid under Sec. 90, cost settled at 100%

Physician costs-paid under Sec 90\*. cost settled at 100%

Facility costs- 83.7% of Medicare Ambulatory Payment Classification (APC)

Outlier payments

### Acute Care (non "Rural")

DRG discharge rates, includes:

- Facility costs
- Capital cost settled at 100%
- GME cost settled at 100%

Physician costs- paid under Sec 90. cost settled at 93.3%

Physician Costs-paid under Sec 90\*, cost settled at 83.8%, ED at 93.4%

Facility costs-83.7% of Medicare APC

Outlier payments available

### Critical Access

**Facility Costs**settled at 109%

Physician costs settled at 100%

Physician costs settled at 100%

Facility costs settled at 109%

### Private **Psychiatric**

- Federal prohibition on payment for adults
- Negotiated rate between 85%-100% of charges

Cost settled at 117%

### NON Hospital Based **Practices** (for comparison)

N/A

#### Sec 90\*:

- Primary Care: 100%
- Medicare
- 72.4% Medicare

Supplemental Payments

- Not subject to cost settlement
- Not tied to current provision of services
- With exception of \$600K sub-pool, not related to value of care

\*Fee schedules differ by inclusion of facility costs

<u> Jutpatient</u>

cludes imaging, lal Hospital Based

Inpatient

# Example of Complexity & Burden: Nursing Facility Reimbursement

**Direct Care** 

Routine

- Wages and Benefits
- Contract Nursing
- AAAA Add-on
- Case Mix Adjustment
- Regional wage index
- Medical Supplies

- Building, Property, Furniture, Fixtures, & Equipment
- Amortization of Debts, Interest Payments
- Directors' Salaries
- Housekeeping, Laundry, Dietary
- Bed Hold Days while hospitalized
- Plant Operations and Maintenance, utilities

- Reimbursement caps are calculated for each Peer Group
- Annual adjustment for inflation
- Rebased every two years

#### **Supplemental Payments**

- Subject to cost settlement
- Not tied to current provision of services
  - Not related to value of care

### Complexity & Burden: Cost Settlement

Hospitals and Long Term Care facilities continue to rely in large part on cost settlement.

Myers & Stauffer's recommendations to the Department in its Rate System Evaluation:

#### Cost settlement...

- Is "costly to administer for the Department"
- Is "complex for providers"
- Does not provide predictability of total reimbursement, versus prospective rates which "are set in advance and are known by all parties before services are provided."

### The Wrong Incentives

From firm Myers & Stauffer's recommendations to the Department in its Rate System Evaluation:

#### Cost settlement...

- "Provides little incentive for the provision of high quality, integrated, coordinated, and effective care."
- Does "not include incentives for cost efficiencies"



- Inequity
- Unwarranted variation

#### **Overall**:

Reimbursement has no little or no connection to provision of quality care.

### Outdated Assumptions and/or Costs

### Long Term Care & Hospitals:

- Years since baseline methodology has been re-assessed/updated
- Instead, years of often inconsistent, complicated, and/or irrational adjustments or additions to existing methodology

### Long Term Care:

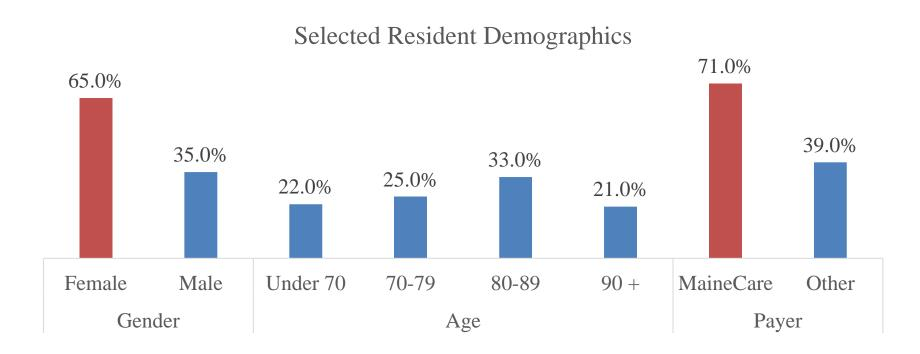
• Unclear whether peer groups, regions, and other differential treatment of certain categories of facilities still aligns with meaningful cost drivers

#### Hospitals:

• DRG methodology and rates have not been updated in so long that focus instead on cost reimbursement and supplemental payments is not surprising, though further divorces payment from accountability for costs and service.

### Case Study: Nursing Facility Cost & Quality

## Maine's Older Adults Rely on MaineCare for Nursing Home Care

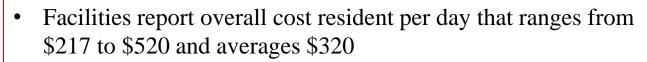


- MaineCare spent over \$323 million in CY2021 to care for over 7,000 members in nursing facilities
- MaineCare represents 71% of nursing home resident days among MaineCare-enrolled facilities

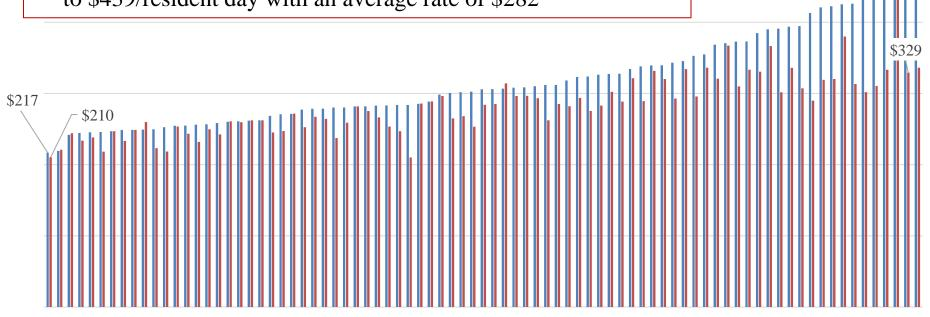
## Nursing Facility Variation in Cost & Reimbursement

## Nursing Facility Costs per Resident Day Vary Across Facilities by 240%

Total 2021 Costs/Day & MaineCare Reimbursement/Day



 MaineCare daily reimbursed rates range from \$210/resident day to \$439/resident day with an average rate of \$282



\$520

### Nursing Facility Variation in Quality

## CMS Care Compare Nursing Home 5-Star Quality Rating System

- System features an Overall Quality Rating of one to five stars based on nursing home performance in three areas, each of which has its own rating:
  - On-site Health Inspections
  - Staffing
  - Quality
- Ratings are based on the relative performance of facilities within a state.
- System is re-calibrated each month so that the distribution of star ratings within a state remains relatively constant over time.
- Designed for use by residents, families, and other consumers.

**5-Star Quality Rating System** 

# On average, MaineCare facilities show above-average ratings on staffing and quality, slightly below-average rating on inspections

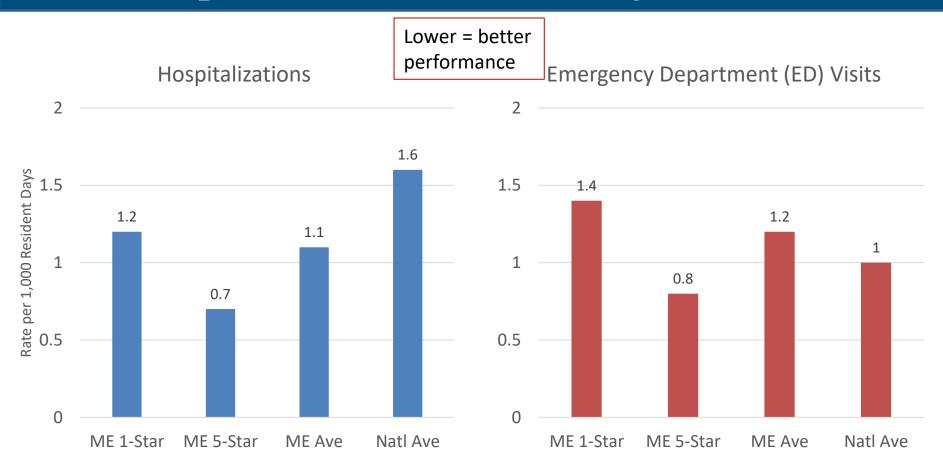
#### **Maine Nursing Homes Overall Average Stars**

Overall	Inspections	Staffing	Quality Measures	Long-Stay Quality
3.1	2.74	3.9	3.5	3.3

#### **Distribution of Stars in Maine Nursing Homes**

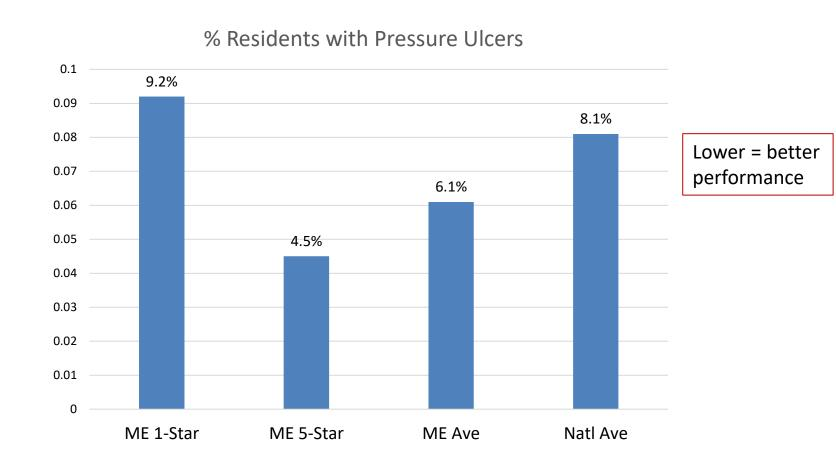
Stars	# Facilities	% of Total
1	16	18.2%
2	16	18.2%
3	23	26.1%
4	9	10.2%
5	22	25.0%
No Data	2	2.3%
Total	88	100%

## Maine NFs consistently outperform national average on hospitalizations, but show higher ED visits



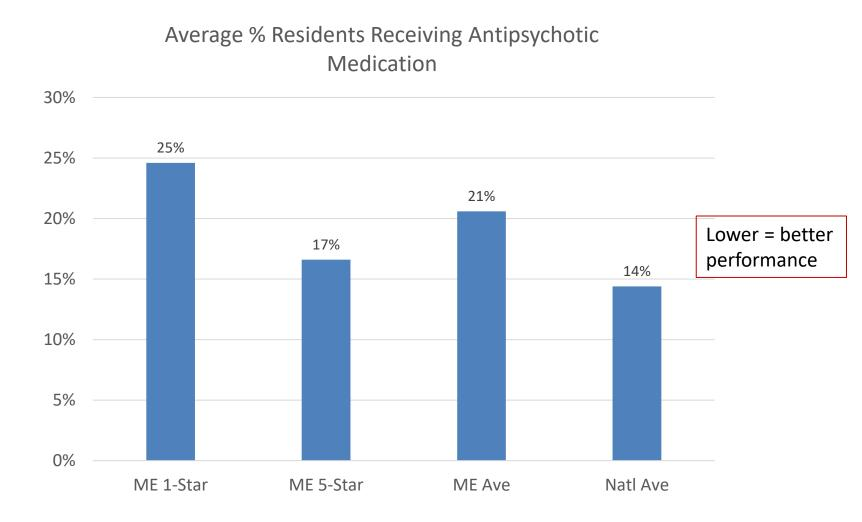
• There is high variation in performance between Maine's 1- and 5-star facilities on both measures

## Maine NFs perform favorably compared to national average of percent of residents who have pressure ulcers



• There is high variation in performance between Maine's 1- and 5-star facilities

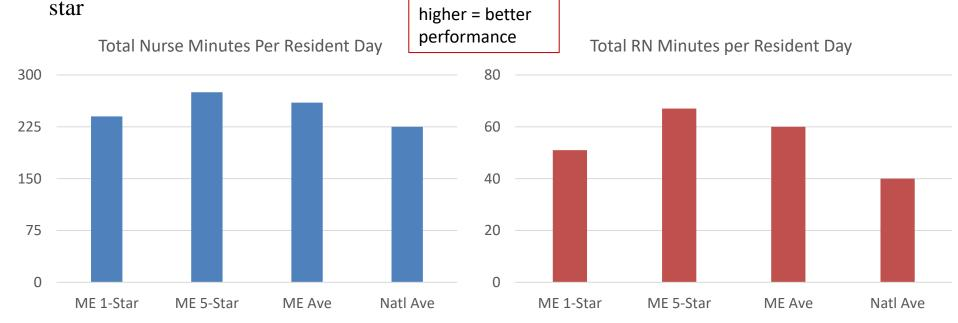
### Maine NFs consistently underperform nationally on percent of residents receiving antipsychotic medication



### Maine's required staffing levels show results

- Maine, unlike many states, has required minimum staffing ratios for Facilities
- The 2022 National Academies report\* demonstrates the positive correlation between staffing levels and quality outcomes
- Maine's average total nurse, RN and CNA time per resident are consistently greater than the national averages

• 5-star facilities have significantly higher total nurse and RN minutes per resident than in 1-



## Nursing Facility Relationship Between Cost & Quality

## MaineCare's lowest cost facilities have star ratings of 3 to 5 stars

Direct care costs have a positive correlation with the star ratings, but there is substantial variation.

Case-Mix Adjusted Direct Care Costs / Bed Day by Overall Star Rating



### Questions

www.mainecare.gov/rate-reform